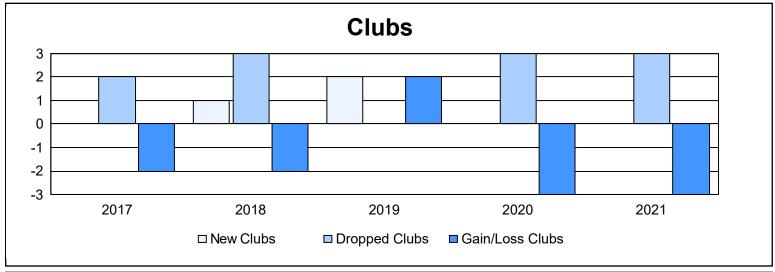
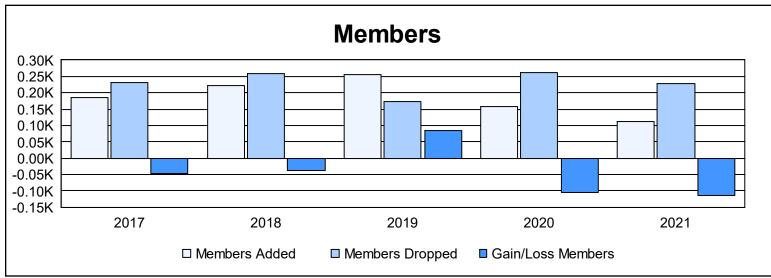
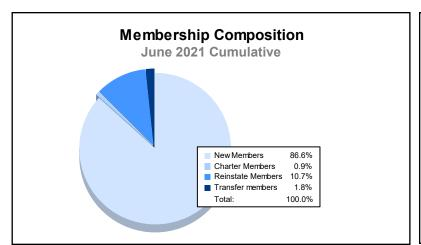
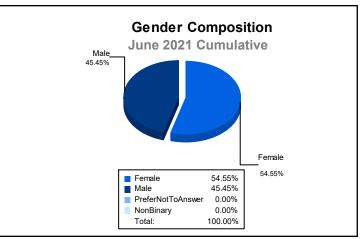
District LD 3 As of June 2021 Cumulative

Year	New Clubs	Dropped Clubs	Gain/ Loss Clubs	New Members	Charter Members	Reinstate Members	Transfer Members	Total Member Added	Total Members Dropped	Gain/ Loss Members
2016-2017	0	2	-2	177	3	3	2	185	231	-46
2017-2018	1	3	-2	161	35	10	16	222	259	-37
2018-2019	2	0	2	192	46	15	3	256	172	84
2019-2020	0	3	-3	145	0	3	9	157	261	-104
2020-2021	0	3	-3	97	1	12	2	112	227	-115
Average	1	2	-2	154	17	9	6	186	230	-44









MBR0065 Page 2 of 2 11/15/2021 2:32:17AM